# TOTO

# T26L51 Series

# Helix<sup>®</sup> Touchless Faucet, Wall-Mount Faucet

# **FEATURES**

- The choice of self-generating hydropowered • ECOPOWER<sup>®</sup> system or AC system
- Micro-sensor positioned underneath the spout . head provides accurate hand detection and ensures smooth, consistent water distribution
- Vandal resistant nozzle
- Aerated flow
- Durable chrome plated spout body
- Kit includes spout body, controller box, and mounting hardware (supply lines not included)
- Equipped with 0.5 gpm flow control. 0.08 gpc, 10 sec • on-demand flow

# MODELS

### □ T26L51E#\$\$

- TLE26010U1#\$\$ (Helix WM L Spout 10 sec ondemand)
- TLE03502U1 (Controller: ECOPOWER, 0.08 gpc, 10 sec on-demand)

### □ T26L51EM#\$\$

• TLE26010U1#\$\$ (Helix WM L Spout 10 sec ondemand)

- TLE03502U1 (Controller: ECOPOWER, 0.08 gpc, 10 sec on-demand)
- TLM10 (Mixing Valve)

# □ T26L51ET#\$\$

- TLE26010U1#\$\$ (Helix WM L Spout 10 sec ondemand)
- TLE03502U1 (Controller: ECOPOWER, 0.08 gpc, 10 sec on-demand)
- TLE05701U (Thermostatic Mixing Valve)

# □ T26L51A#\$\$

• TLE26010U1#\$\$ (Helix WM L Spout 10 sec ondemand)

TLE01502U (Controller: AC, 0.5gpm)

# □ T26L51AM#\$\$

- TLE26010U1#\$\$ (Helix WM L Spout 10 sec ondemand)
- TLE01502U (Controller: AC, 0.08 gpc)
- TLM10 (Mixing Valve)

# □ T26L51AT#\$\$

- TLE26010U1#\$\$ (Helix WM L Spout 10 sec ondemand)
- TLE01502U (Controller: AC, 0.08 gpc)
- TLE05701U (Thermostatic Mixing Valve)

# COLORS/FINISHES

**#CP** Polished Chrome

# OPTIONAL ACCESSORIES

- THP3237 Swivel Coupling
- REAH03B1U Touchless Faucet Controller with Heater





# **ECOPOWER or AC SYSTEM**

# PRODUCT SPECIFICATION

#### Choice of self-TOTO Model # generating hydropowered ECOPOWER system or AC system. The faucet shall have maximum of 10 seconds on-demand flow (0.08 gpc) The faucet shall have selfadjusting sensor. Product equipped with 0.5 gpm flow regulator

# CODES/STANDARDS

- Operates below federally mandated consumption limit of 0.25 gpc
- Complies to California Green Building Code, CALGreen max flow of 0.20 gpc
- Meets or exceeds ASME A112.18.1/CSA B125.1, and NSF 372
- Meets or exceeds UL 1951, CSA C22.2 No.14 and 68 (AC systems only)
- Certifications: IAPMO(cUPC), California Energy Commission (CEC), State of Massachusetts, and others
- Complies with City of Los Angeles Water Efficiency Ordinance
- ADA compliant

С

- Complies with Federal and State statutes as low-lead (contains a weighted average of 0.25% lead or less)
- Complies with CA Prop 65 warning requirements



only \*For codes and standards of mixing valves TLM10 and TLE05701U, please refer to corresponding product spec sheet

### Helix<sup>®</sup> Touchless Faucet, Wall-Mount Faucet

#### Type **ECOPOWER** AC AC 120V Power Supply Hydropower Generation (self-powering power supply) Sensor Detection 5-1/8" ~ 7-7/8" (130 ~ 200 mm) Range Sensor is self-adjusting Water Supply Min (Dynamic/Flowing) Pressure: 15 psi (100 kPa) Pressure Max (Static) Pressure: 80 psi (551 kPa) Water Supply G 1/2" (1/2" NPSM compatible) 39-110°F (4-43°C) Inlet Temperature Range **Ambient Temperature** 32-104°F (0-40°C) Humidity Max. 90% RH Flow Rate 0.08 gpc (0.32 Lpc)\*\* - max 10 second On Demand\*\*\* (0.08 gpc = 0.5 gpm x 10/60 sec) Equipped with 0.5 gpm flow control Warranty Three years

#### **SPECIFICATIONS**

NOTE

Following the federal mandate for water efficiency outlined in the Environmental Protection Act of 1992, faucets can be rated for water consumption based on two categories: Flow Rate and Water Consumption. TOTO uses the water consumption standard because it is the most accurate method of measuring water use. TOTO faucets also comply with the CALGreen Guideline of water usage.

#### Water Savings

TOTO On-Demand [10 sec.] faucet (0.08 gpc): 68% savings over Federal Standard (0.25 gpc) 60% savings over CAL Green (0.20 gpc)

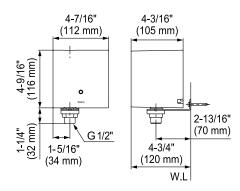
\*\*Gallons per cycle (gpc) is the amount of water discharged per usage cycle.

\*\*\* On-demand refers to the way in which the water is dispensed (i.e.; water is only dispensed when the sensor is activated by the user as needed).

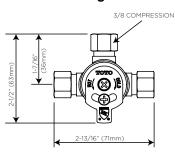
#### 9-1/2" (240 mm)Φ1' Л (Φ25 mm) 3/8" (9 mm) 8-7/8" 23 (225 mm) 11/16" (16 mm) Sensor cord Hose L=40-3/16" L=34-11/16" (1020 mm) (880 mm)

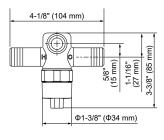
Helix Touchless Faucet, Wall-Mount

### **ECOPOWER Controller**



### Available Mixing Valves

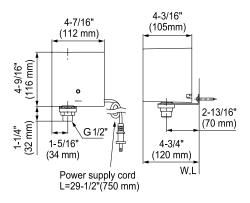




G1/2" (1/2" NPSM Compatible) threaded fittings

Hot/Cold Mixing Tee (TLM10) Thermostatic Mixing Valve (TLE05701U)

# AC Controller



TOTO

These dimensions and specifications are subject to change without notice